

GENERAL DESCRIPTION

The Model 729A Flexible Probe is a general purpose probe designed to cover most applications where non-rigid probes are required or desired. Typical applications of the flexible probe are in large tanks where rigid probes are prohibitive or where overhead room precludes the use of rigid probes.

The standard conductor on the Model 729A is made of 316 stainless steel multi-strand cable that is offered as:

- (a) A bare cable for use in dry products,
- (b) Teflon insulated cable,
- (c) Polyethylene insulated cable.

Any of these are available with or without a lower end termination fitting. This termination fitting is constructed of stainless steel or of non-metallic material that is the same as the insulating material on the cable. The stainless steel termination fitting should only be used in dry or granular products or in non-conductive low dielectric liquid products whereas the non-metallic termination fitting is to be used only in liquid products, either conductive or non-conductive.

The Model 729A Flexible Probe can be "tailored" to meet nearly any specific application by the addition of options that are readily available. These options include:
Weights and turnbuckle for holding the probe down.

- An "eye" (termination) for tying the probe down to the bottom of the vessel when required (liquid products only).
- Flanges either welded or screwed onto the probe gland.
- Sheaths flexible or rigid as required.

The standard process connection for the Model 729A is a 1" NPT male thread.

SPECIFICATIONS

Intrinsic Safety: Probe is intrinsically safe when used with Robertshaw instruments which have intrinsically safe probe input circuitry.

Temperature/Pressure Ratings:

Non-Insulated Probes	. 1,000 PSI at 100°F
	0 PSI at 350°F
TFE (Teflon) Insulated	. 1,000 PSI at 100°F
	0 PSI at 350°F
Polyethylene Insulated	1,000 PSI at 70°F
	500 PSI at 110°F
	0 PSI at 150°F
Gland Capacitance	20 pf
Probe Gain	
TFE Insulated	60 pF/ft.
Polyethylene Insulated	65 pF/ft.
Maximum Cable Pull	-
No Term. or St. St. Term	
TFE or Polyethylene Termination	

Model 729A **Flexible Probe**




- Rugged, Durable Construction
- Insulated or Non-Insulated Cable
- Available in Lengths to 100 Feet
- Optional Materials of Construction
- Intrinsically Safe (when part of Robertshaw I.S. System)

ENGINEERING DATA

Probe Conductor Material	
Probe Length	100 feet max.
Gland Connection Size	
Probe Diameter	
Non-Insulated	
Insulated	
Gland Material, Standard	



ORDERING INFORMATION



Key Model Number	
Model No.	Description
729A	General Purpose flexible probe. Designed for use in applications where the active length is too long for rigid probes, where the ability to flex is desired, or overhead space is limited. 1" NPT process connection.

Table 1- Gland, Cable, and Termination Assy.

Desta	Desig Description	
Desig.	Description	
A	316 St. St. gland and 7/32" cable. No term.	
В	316 St. St. gland, Teflon ins. cable. No term.	
С	316 St. St. gland, polyethylene insulated cable.	
	No termination	
D	316 St. St. gland, Teflon insulated cable and	
	Teflon termination. For Liquid Products.	
E	316 St. St. gland, polyethylene ins. cable and	
	polyethylene termination. For Liquid Products	
F	316 St. St. gland and cable. 316 St. St.	
	termination. For Dry Products and low	
	dielectric non-conductive liquid products.	
G	316 St. St. gland, Teflon ins. cable, and 316 St.	
	St. termination. For Dry Products and low	
	dielectric non-conductive liquid products.	
Н	316 St. St. gland, polyethylene insulated cable,	
	with 316 St. St. termination. For Dry Products	
	and low dielectric non-conductive liquid	
	products.	

Table 2- Probe Active Length (L)

Desig.	Description
XXX	Specify active length in feet. Max. length is 100
	feet. Insertion length is longer than the active
	length by the length of the termination at the
	end of the cable. See page 3.

Table 3 - Flange Option

Desig.	Description
Ν	None
А	Flange screwed onto probe gland.
В	Flange welded onto probe gland.

Table 4 - Additional Options

Desig.	Description	
0	None	
1	316 St. St. rigid sheath. Specify Sheath Length.	
2	316 St. St. flexible sheath. Specify Sheath	
	Length.	
3	Ground wire. Specify material.	

Accessories

Accessories	
Part No.	Description
435KB210	316 stainless steel turnbuckle
904GC305-02	2 lb. 316 stainless steel weight for
	flanged probe. Hardware is 300
	series stainless steel
904GC305-05	5 lb. 316 stainless steel weight for
	flanged probe Hardware is 300
	series stainless steel.
904GC338-01	2.5 lb 316 stainless steel weight for
	non-flanged probe
904GC338-02	5 lb. 316 stainless steel weight for
	non-flanged probe

Standard Flange Sizes

8
1" Class 150 Raised Face
1-1/2" Class 150 Raised Face
2" Class 150 Raised Face
3" Class 150 Raised Face
4" Class 150 Raised Face
1" Class 300 Raised Face
1-1/2" Class 300 Raised Face
2" Class 300 Raised Face
3" Class 300 Raised Face
4" Class 300 Raised Face

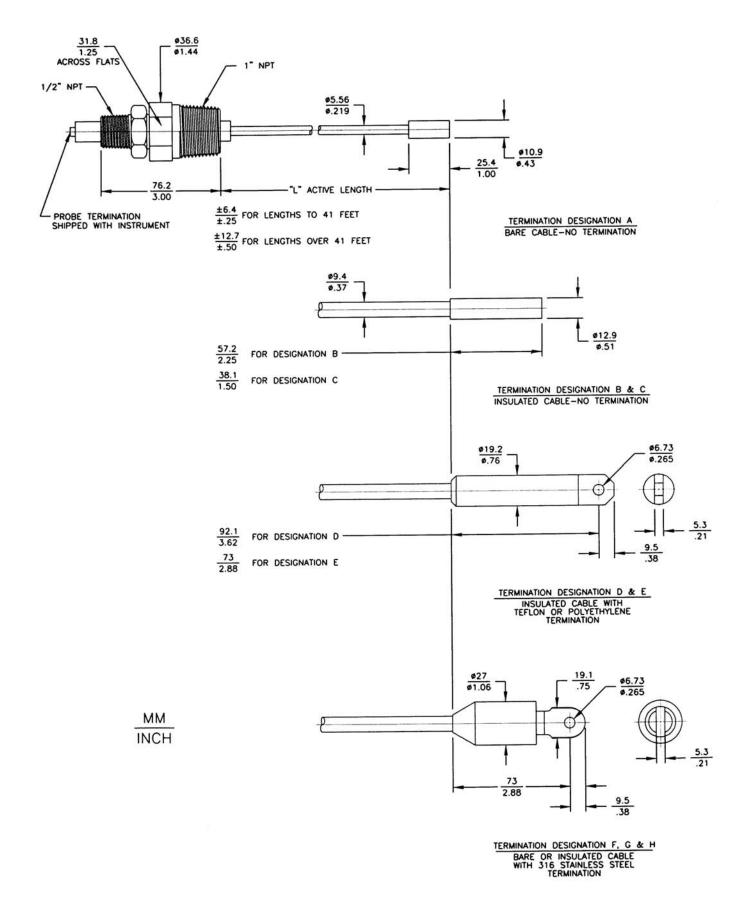
Standard Flange Materials

Carbon Steel
316 Stainless Steel

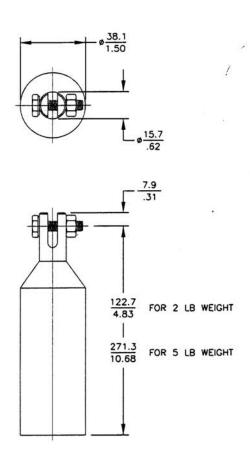
Ground Wire Materials

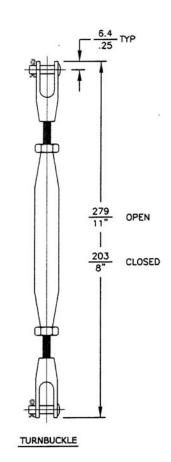
316 Stainless Steel
Monel
Hastelloy B
Hastelloy C
Tantalum

DIMENSIONS

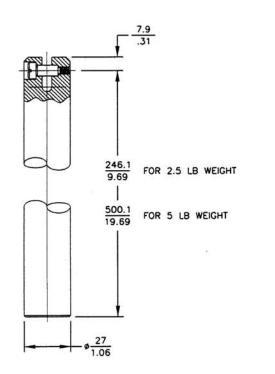


ACCESSORIES





WEIGHT FOR FLANGED PROBE



WEIGHT FOR NON-FLANGED PROBE



MM INCH

Robertshaw

U.S.A. and CANADA

Robertshaw Industrial Products Division 1602 Mustang Drive Maryville, Tennessee 37801 Phone: (865) 981-3100 Fax: (865) 981-3168 http://www.robertshawindustrial.com

Exports

Invensys Appliance Controls 1701 Byrd Avenue P.O. Box 26544 Richmond, Virginia 23261-6544 Phone: (804) 756-6500 Fax: (804) 756-6561

Q-3954 (8/02)