Type 200 Precision Air Relay

The Type 200 Precision Air Relay is a pilot-operated, multistage 1:1 relay with a positive and negative bias adjustment capability. It accurately reproduces a signal pressure plus or minus the bias setting with consistent repeatability. Output control and stability are maintained through a high-gain-servo balanced control mechanism activated by a highly sensitive stainless steel measuring capsule.

Highly Accurate

Controls output pressure to within 0.1%

Positive and Negative Bias Capability

When adjusted for positive bias, output is directly proportional to the input signal plus the bias setting. Output pressure can never go below the value of the bias setting regardless of signal pressure. When set for negative bias, the output pressure will remain at minimum until the signal pressure is some value greater than the negative bias

Internal Bias Adjustment

The standard Type 200 is provided with an internal bias adjustment screw, which prevents casual tampering with the bias setting

External Bias Adjustment

The Type 200EB is available with an optional external bias adjustment screw, which allows easy access to the bias setting

High Relief Capacity

The Type 200HR provides an increased exhaust capacity. Its highflow relief valve ensures quick "blow down" for release of downstream pressure

Stable Output

Highly stable under variable operating conditions

Models

Type 200 The standard relay is offered with 1/4" or 3/8" NPT porting and internal bias adjustment

Type 200EB External bias adjustment screw provides quick and easy access of bias setting

Type 200HR High relief capacity allows for quick "blow down" capability for rapid exhaust of output pressure

Type 200EB/HR Combines external bias adjustment with high relief capacity



Applications

Operation of multiple devices from one controlled source over a range of pressures

Control of pressures in remote locations

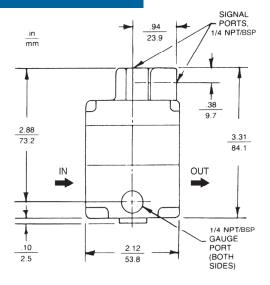
Volume boosting

Gas mixing

Materials of Construction

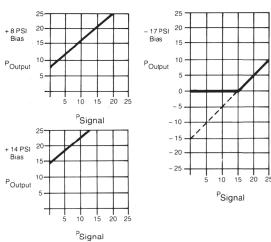
Body	Diecast Zinc Alloy, Baked Enamel Paint
Capsule and Adjusting Screw	Stainless Steel Trim, Brass, Plated Steel
Diaphragms	Buna-N Elastomer, Polyester Fabric

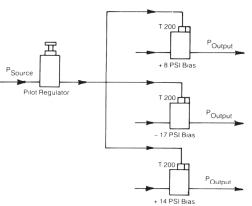
Type 200 Dimensions



Type 200

Biasing Characteristics





Type 200 Specifications

Flow Capacity	14 scfm (396 Nl/min) (100 psig (7 bar) supply; 20 psig (1.4 bar) signal)				
Exhaust Capacity	Type 200	2 scfm (57 NI/min)			
	Type 200HR	10 scfm (283 NI/min) (Output pressure 5 psig (0.34 bar) above signal pressure, no bias)			
Sensitivity	1/8" (3.2 mm) water				
Effect of Supply Pressure Variation on Output	Less than .005 psig (0.0003 bar) for 25 psig (1.7 bar) change				
Bias Range	-30 psig(-2 bar) to +100 psig (6.7 bar) Max. output 120 psig (8 bar)				
Supply Pressure	150 psig (10 bar) Maximum				
Signal Pressure	120 psig (8 bar) Maximum				
Weight	1.4 lb (635 g)				
Mounting	In-line (Pipe)				
Bleed Rate	Less than 0.08 scfm (2.3 NI/min)				
Operating Temperature -20° to 160°F (-29° to 71°C)					
Port Sizes	1/4", 3/8" NPT/BSP				

Important Note

A minimum output pressure of 2 psi (0.14 bar) is needed to provide bleed air to the pilot pressure chamber. Therefore the relay does not regulate below 2 psi (0.14 bar). A start up spring maintains a minimum 2 psi (0.14 bar) output pressure even without any signal pressure.

Ordering Information

Type	Model Number	Port Size	Output Range		
		(NPT)	(psi)	(bar)	
200	200-BC	1/4"	2-120	0.14-8	
200	200-CC	3/8"	2-120	0.14-8	
200HR	210-BC	1/4"	2-120	0.14-8	
200HR	210-CC	3/8"	2-120	0.14-8	
200EB	220-BC	1/4"	2-120	0.14-8	
200EB	220-CC	3/8"	2-120	0.14-8	
200EB/HR	230-BC	1/4"	2-120	0.14-8	
200EB/HR	230-CC	3/8"	2-120	0.14-8	

Options/Accessories

Add proper letter at end of model number.

Tapped Exhaust - 10-32 tapped exhaust vent and barbed bleed screw

BSP Porting - 1/4", 3/8" BSP Porting

Oxygen Compatible - Consult factory for ordering information

Gauges Range psi (bar) Part Number 0-15 (0-1) 446-725-003 0-30 (0-2) 446-725-004 0-60 (0-4) 446-725-001 446-725-002 0-160 (0-11)

ControlAir, Inc. products are warranted to be free from defects in materials and workmanship for a period of eighteen months from the date of sale, provided said products are used according to ControlAir, Inc. recommended usages. ControlAir, Inc.'s liability is limited to the repair, purchase price refund, or replacement in kind, at ControlAir, Inc.'s sole option, of any products proved defective. ControlAir, Inc. reserves the right to discontinue manufacture of any products or change products materials, designs or specifications without notice. Note: ControlAir does not assume responsibility for the selection, use, or maintenance of any product. Responsibility for the proper selection, use, and maintenance of any ControlAir product remains solely with the purchaser and end user



8 Columbia Drive / Amherst, NH 03031 USA Website: www.controlair.com Email: sales@controlair.com 603-886-9400 FAX 603-889-1844

