

Flow Monitor

Series 3000

DESCRIPTION

The Badger Meter® Series 3000 flow monitor is an economical, full-featured, compact unit designed for flow measurement applications, and general hydronic thermal transfer systems.

Outputs include one mechanical relay and one solid-state pulse output, both featuring unit/pulse and setpoint control independently based on flow or total readings. Also driven by the same variables, an optional analog 4...20 mA or 0...20 mA output is provided. Additionally, the optional USB, RS-485 Modbus, and BACnet/MSTP provide high-level communication.

A two line by 16-character 3/8 in. (9.5 mm) high backlit LCD display is configured by the user to display flow rate, flow total. In addition to many pre-programmed units of measure, many custom units can be created during field setup.

The flow sensor input features flexible scaling options and signal type selections that permit the use of most Badger Meter sensors, or other frequency sine/pulse or linear analog devices.

OPTIONS

NEMA 4X panel mount conforms to DIN standard 96 mm x 96 mm for meter size and cutouts. NEMA 4X wall mount is available as an option.


Advanced features include:

- Infinite Impulse Response Filter (IIRF) smoothes the flow rate calculations. This proprietary smoothing software provides accurate calculations by compensating for a wide variety of flow signal variables.
- Password restricted access to programming, reset total, or both.
- Non-volatile memory of totals and field configuration, without need for battery backup.
- Efficient switching power supply permits 12...24V AC/DC operations.

PROGRAMMING

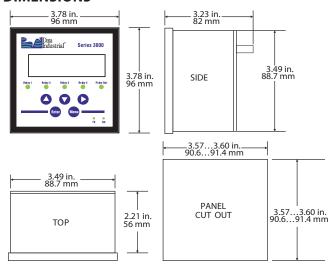
Programming is very easy and can be done using the five front panel push buttons, or optionally by using Windows® based software via a USB port.

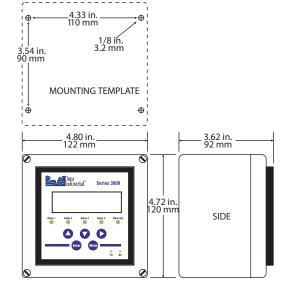
PART NUMBER CONFIGURATION





DIMENSIONS







FLOW SENSOR INPUTS

Туре	Threshold	Signal Input	Frequency	Pull-up	Impedance	Aux. Power	Calibration
Pulse-DI	2.5V DC	30V DC	0.4 Hz10 kHz	1K12V DC	_	12V DC @30mA	K + Offset
Pulse K-factor	2.5V DC	30V DC	0.4 Hz10 kHz	_	_	12V DC @30mA	Pulse/Gal
Pull-up K-factor	2.5V DC	30V DC	0.4 Hz10 kHz	1K12V DC	_	12V DC @30mA	Pulse/Gal
Analog 420mA	_	50 mA Fused	_	_	100 Ω	12V DC @30mA	Linear
Analog 020mA	_	50 mA Fused	_	_	100 Ω	12V DC @30mA	Linear
Analog 01V DC	_	30V DC	_	_	100 Ω	12V DC @30mA	Linear
Analog 05V DC	_	30V DC	_	_	100 Ω	12V DC @30mA	Linear
Analog 010V DC	_	30V DC	_	_	100 Ω	12V DC @30mA	Linear

SPECIFICATIONS

Voltage	1224V DC/AC (limit: 83	5V DC); (limit: 828V AC)	DC current draw (~ 280 mA) AC power rating (~5 VA)				
Operating Temperature	-4158° F (-2070° C)						
Storage Temperature	-22176° F (-3080° C)						
Weight	Panel Mount: 12 oz						
Pulse and Relays	Both pulse and relay are fully functional as either totalizing or setpoint outputs						
Pulse Electrical	1 Amp at 35V DC/30V AC						
Relay Electrical	Resistive Load: 5A @ 120V AC/30V DC	Inductive Load: 1A @ 120V AC/30V DC					
Pulse/Unit Volume (Totalizer)	Driving Source: flow total,	Rate: 1 pulse per 1.000000099999999 units	Contact Time: 19999 mS				
Coty sint (Alaum)	Driving Source: flow rate	Units: Any predefined or custom unit	Setpoint: 1.0000000999999999				
Setpoint (Alarm)	Delay to Set : 19999 sec	Release Point: 1.0000000999999999	Delay to Release: 19999 sec				
Optional Analog Output	Driving Source : flow rate	Range: 420 mA; 020 mA (isolated current sinking or sourcing)	Sinking: 30V DC @ 0 mA max.; 3V @ 20 mA min. Sourcing: 600 Ω max load				
USB Communication	Provides complete access to	all programming and operation features	Requirements : USB 2.0 A to Mini-B, five-pin cable				
RS-485 Communication	Supports Modbus and BACnet/MSTP						
Accessories	Programming kit; wall mount kit						
Units of Measure	US gpm; US gal/sec; US gal/hr; US mgal/day; lps; lpm; lph; ft³/Sec; ft³/min; ft³/hr; m³/sec; m³/hr; acre-ft/min; acre-ft/hr; bbl/sec; bbl/min; bbl/hr; and field programmed cu units 0.00999999999						
	Total	US gallon; US mgal; liters; ft ³ ; m ³ ; acre-ft; bbl; and field programmed custom units 0.00…999999999					

Control. Manage. Optimize.

Data Industrial is a registered trademark of Badger Meter, Inc. Other trademarks appearing in this document are the property of their respective entities. Due to continuous research, product improvements and enhancements, Badger Meter reserves the right to change product or system specifications without notice, except to the extent an outstanding contractual obligation exists. © 2016 Badger Meter, Inc. All rights reserved.

www.badgermeter.com