Product Information - SL

FOOD

"SL" Hydrostatic Level Transmitter

Introduction

Anderson-Negele's "SL" Level Transmitter is the latest innovation for measuring liquid level in sanitary applications. The "SL" Transmitter incorporates state of the art design to provide superior accuracy and long term signal stability. The field tested performance of the "SL" transmitter means the elimination of expensive, repetitive re-calibrations along with protection against costly overflow/run-dry situations that can occur with less stable level transmitters. The 0.2% accuracy experienced at installation can now be expected a year later!

We've also incorporated a field calibration feature that provides "one-touch" sensor zeroing as well as simple range calibration, without the need for special tools and fixtures, pressure sources, or removal of the transmitter from the tank. This translates to real cost savings during installation or when adjusting for new application requirements. With the addition of our standard quick disconnect receptacles; we have even extended our two-year warranty to cover water ingression.

Of course the "SL" Transmitter is available in all standard fitting and range combinations you'll need to fit any sanitary tank application. All variations are CE compliant, meet applicable 3-A Sanitary Standards, and are backed by a 2-year warranty.



Authorizations



Features

- · Fewer tune-ups
- · No more overflows
- · More reliable inventories
- \cdot 3-A compliant; Third party verified

Special Features Include:

- Quick Disconnect Receptacles with optional Field Wiring Connectors
- · One-Touch Field Calibration
- · Available with Hart Communication

Applications

- · Inventory Control
- · Batching/Mixing Control
- Both Conductive and Non Conductive Fluids

FOOD Specifications

Specifications

PERFORMANCE

Level Measurement

Ranges: (Factory calibrated at no charge and easily field calibrated within the parameters

listed below)

Minimum Maximum (URL*) Proof Pressure

 SL1 & SL5 Series
 0-30 "w.c.**
 0-140 "w.c.
 10 psig

 SL2 & SL6 Series
 0-140.1 "w.c.
 0-415 "w.c.
 30 psig

 SL3 & SL7 Series
 0-415.1 "w.c.
 0-830 "w.c.
 60 psig

 SL4 & SL8 Series
 0-830.1 "w.c.
 0-1385 "w.c.
 100 psig

Ranges to accomodate vacuum available on request

Calibrated Accuracy: (includes repeatability, hysteresis, and

linearity)

± 0.20% of URL at stable calibration

temperature

Calibration Stability: Within ±0.2% of URL for one (1) year

minimum

Resolution: Infinite

Process Temperature

Limits: 0°F to 265°F (-18°C to 130°C)

Ambient Temperature

Limits: 15°F to 120°F (-9°C to 49°C)

Compensated Temp.

Range: 0°F to 250°F (-18°C to 121°C)

(process)

Temperature Stability: ±0.2% of Upper Range Limit

(URL) per 10°F (5.5°C)

Over-Range Capacity: 2 times the URL (see table above)

Response Time: 526 mSec

COMMUNICATION

Standard: Analog, 4-20mA output
Optional: Analog + Hart digital protocol.

Does not support Multidrop mode

* URL = Upper Range Limit

** w.c. = water column

POWER SIGNAL

Loop Power Excitation: 24 ☐ (12-36 vdc)

Input Current Rating: 35mA

Output: 4-20mA dc, 2-wire. Internal test points

supplied

Loop Resistance: 1550 ohms (max.) at 40 vdc,

750 ohms (max) at 24 vdc

Cable Recommended: 2 conductor, stranded, 18-24 AWG,

shielded with ground.

0.17 - 0.26" Cable Sheath OD for use

with field wiring connector.

Anderson molded cord set recommended for best EMI and water protection.

2

Receptacle: 5-pin M12 Quick Disconnect Receptacle

MATERIALS/CONSTRUCTION

Housing Material: 304 and 316 stainless steel finished to

25Ra max

Wetted Parts: 316L stainless steel finished to 25Ra max Enclosure Protection: Designed and factory tested to NEMA 4X,

IP66, IP67; Suitable for use in wet locations

at up to 100% relative humidity.

AGENCY APPROVALS

Electromagnetic

Compatibility (EMC): Fully CE Compliant when equipped

with shielded molded cord set

Standards: 3-A compliant; Third Party Verified

Designed and manufactured to sound engineering practices in accordance with

Article 3.3 of the PED 97/23/EC

ETL Listed

Conforms to UL Std 61010-1 3rd

Ed(with Hart options)

Certified to CSA Std C22.2 61010-1 3rd

Ed(with Hart options)

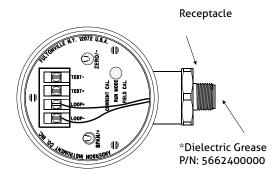
Warranty: All units are covered by a two (2) year

warranty against defects in material and workmanship when installed and maintained according to the instruction

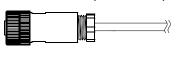
manual provided

Electrical Connections and Wiring Options

0.17-0.26" Cable Sheath Diameter

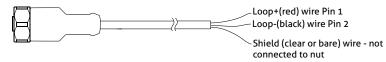


Field Wireable Connector P/N: 42119B0000 (without cable)

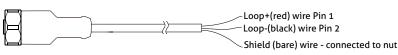








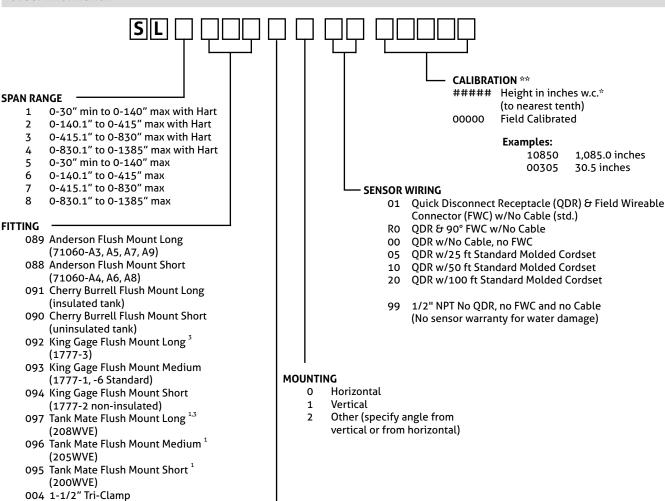
Shield Cordset



Order Information FOOD

Order Information

3



ACCESSORIES

| Anderson Weld-in Shells for Flush Mount Level Transmitters | | |
|--|--|--|
| Insulated Vessel - Standard Flange - 316L | | |
| Uninsulated Vessel - Standard Flange - 316L | | |
| Insulated Vessel - Pressure Vessel Flange - 316L | | |
| Uninsulated Vessel - Pressure Vessel Flange - 316L | | |
| Insulated Vessel - H/D Press. Vessel Flange - 316L | | |
| | | |

Shell Adaptor

| Tank Mate, uninsulated | 57200A0002 |
|------------------------|------------|
| Tank Mate, insulated | 57200A0001 |

Gaskets for Flush Mount Level Transmitters

| Anderson | 44348A0001 |
|----------------|------------|
| Cherry Burrell | 44292A0001 |
| King Gage | 36240S3212 |
| Tank Mate | 36240S3123 |
| Continental | 5658900000 |
| Rosemount | 36240S3341 |
| | |

Sensor Calibration Adaptors

| Anderson fitting | 73198A0001 |
|------------------------|------------|
| Cherry Burrell fitting | 73198A0002 |
| King Gage Fitting | 73198A0003 |
| Tankmate | 73198A0004 |
| | |

Cord Sets

| Molded w/25' cable | 42117K0025 |
|--------------------------|------------|
| Molded w/50' cable | 42117K0050 |
| Molded w/100' cable | 42117K0100 |
| 5-Conductor w/25' cable | 42117H0025 |
| 5-Conductor w/50' cable | 42117H0050 |
| 5-Conductor w/100' cable | 42117H0100 |

DIAPHRAGM

- 1 SS-316L Electropolished
- 2 Hastelloy "C"

005 2" Tri-Clamp 007 3" Tri-Clamp

059 1-1/2" NPT 3,4 147 Continental (long) 146 Continental (short) 3

(N/A with King-Gage, Tank Mate, or Endress & Hauser Fittings)

169 Liquid Scale Flush Mount Medium

141 Rosemount / Foxboro Sanitary Spud - Short ³
142 Rosemount / Foxboro Sanitary Spud - Long ³
154 Endress & Hauser Universal Adaptor - Short
155 Endress & Hauser Universal Adaptor - Long

- Requires Tank Mate Shell Adapter: 57200A0001 (insulated) 57200A0002 (uninsulated)
- Requires Liquid Scale Shell Adaptor: 4593600000 Sensors with these fittings are non-cancellable/
 - non-returnable for credit
- 4 Not 3-A compliant

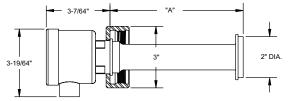
*Note

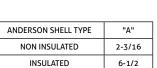
Calibration of span is in units "inches water column". Consult factory for assistance.

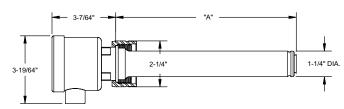
**Note:

Orders not accepted without calibration data or completed worksheet.

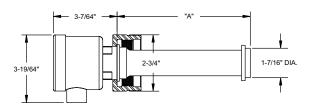
Sensor Fittings and Dimensions







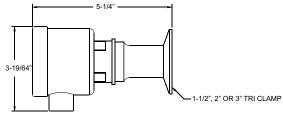
| KING SHELL TYPE | "A" |
|-----------------|---------|
| NON INSULATED | 2-3/16 |
| STANDARD | 6-9/16 |
| LONG | 8-13/16 |

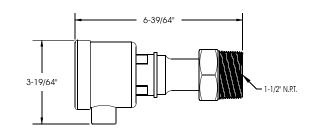


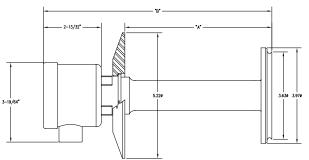
| | 1 |
|---------------------------|--------|
| CHERRY BURRELL SHELL TYPE | "A" |
| NON INSULATED | 2-3/16 |
| INSULATED | 6-1/2 |

| 3-7/64" - "A" - | - |
|-----------------|--------------|
| | <u> </u> |
| 3-19/64" | 1-9/16" DIA. |
| | 1 |

| TANK MATE SHELL TYPE | "A" |
|----------------------|---------|
| SHORT | 5-7/32 |
| MEDIUM | 7-19/64 |
| LONG | 10-3/16 |



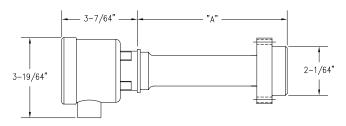




| FITTING | "A" DIM. | "B" DIM. |
|-----------------|----------|----------|
| ROSEMOUNT SHORT | 2.11" | 5-1/2" |
| ROSEMOUNT LONG | 6.11" | 9-1/2" |

| | 3-7/64" | - "A" |
|----------|---------|-----------------------------|
| 3–19/64" | | 1.700ø 2.48ø RD 52 X 1/6 |

| DESCRIPTION - USE | "A" DIM. |
|---------------------------|----------|
| E+H LONG (6" SHELL) | 6.60 |
| E+H SHORT (1-9/16" SHELL) | 2.16 |



| CONTINENTAL SHELL TYPE | "A" |
|------------------------|--------|
| NON INSULATED | 2-5/32 |
| INSULATED | 6-3/16 |

05006 / 2.2 / 2016-03-21 / PW / NA

ANDERSON INSTRUMENT COMPANY 156 Auriesville Road Fultonville, NY 12072 Phone 800-833-0081 Fax 518-922-8997 info@anderson-negele.com Tech. Support: techservice@anderson-negele.com Phone 800-833-0081